

S 51 SX



Vertical reach 50.10 m Concrete output max. 162 m $^3$ /h Pressure on concrete max. 85 bar Tare weight < 40 t



## The S 51 SX from SCHWING

# **Advantages and benefits** at a glance

Only the SX outriggers by SCHWING allows the longstroke pump kit P2525 with 2.50 m long pumping cylinders to be used in this class of machine. Advantages: even smoother operation and 15% less strokes than other pump kits available in this class.



## Open hydraulic system

The open hydraulic system of the S 51 SX converts the engine power efficiently into pump power with little loss. Thus, typical output rates can be achieved with a fuel-saving engine speed of just over 1000 rpm.



S 51 SX



Thanks to the easy to operate RZ system and large opening angles of the boom stages 4 (235°) and 5 (230°), the S 51 SX is extremely flexible and safe during operation. Further benefits are the low unfolding height of just 9.80 m and large slewing range of 2 x 365°. To increase safety when pumping and to minimise the danger of blockages, only standard elbows with a large radius and camber of 275 mm are used with the boom pipes of the S 51 SX.



### SX outriggers

The single section SX outriggers developed by SCHWING combine high torsional rigidity and excellent stability with minimum space requirement. The protected piston rod and internally laid hydraulic lines prevent damage and reduce service costs.





### **Concrete valve**

Thanks to its intelligent design, the ROCK valve suffers significantly less wear and tear than other concrete valves. It is also quick to clean and is demonstrably easier to maintain. The advantages for the S 51 SX: shorter servicing times, higher machine uptime and lower maintenance costs.



Stetter

### Supply control

The water box can be filled and emptied, and the water pump, agitator, spray hose, high pressure cleaner and compressor, all controlled via the standardised supply control. This is the standard for all SCHWING truck-mounted concrete pumps for greater clarity and ease of operation.



#### Optional: Remote control SC 50

The light weight, easy to use and comfortable SC 50 helps minimise fatique, allowing the operator to focus on the job for extended periods. The powerful batteries guarantee an operating time of at least 8 hours.



## High resolution colour display:

machine data, operating conditions and settings on S 51 SX, changing various parameters, all through the intuitive VECTOR control. The integrated diagnostic system ensures safe operation and also reminds the operator when maintenance is necessary.



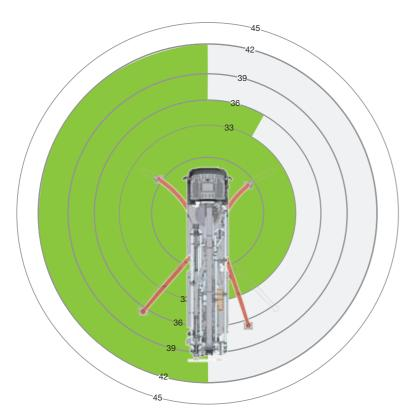


## **DynaRig**

## New dynamic support system

## Flexibility and dynamic

The new DynaRig support system developed by SCHWING-Stetter supplements the proven EASy support systems with a dynamic, flexible variant. The new system shows its advantages especially in demanding, cramped construction site situations: Depending on the space conditions on the construction site, the machine operator can position the four supports of the machine as desired. The SCHWING machine control system then automatically calculates the resulting reach in the respective sector.



### More reach

### Left outrigger:

In this example configuration, the left front outrigger is fully extended and the left rear outrigger is not fully extended. This results in a reach on the left side of the machine of 42 metres.

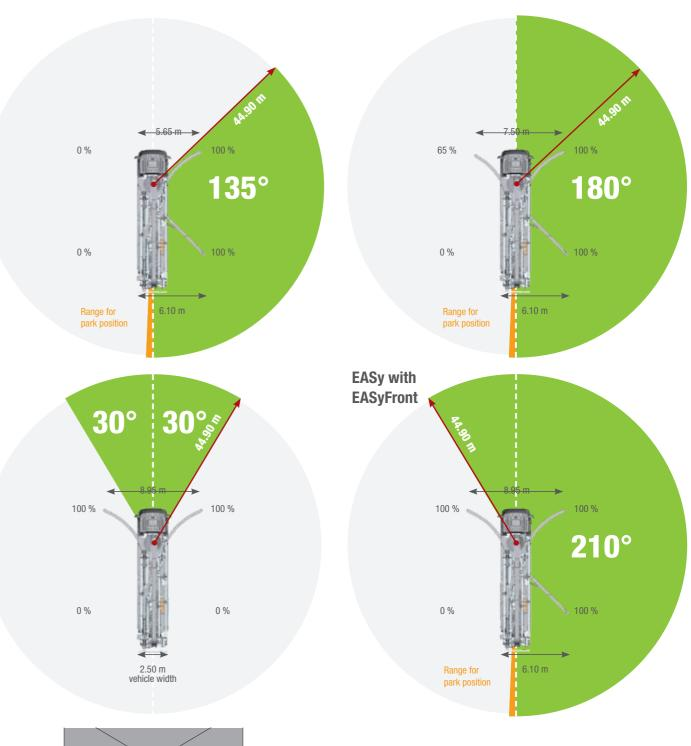
#### Right outrigger:

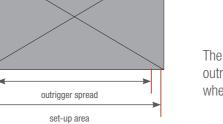
The position of the front, right support gives a reach in the front, right segment of 36 metres. The position of the right, rear support results in a reach of 33 metres for the remaining segment.



## **EASy and EASyflex**

The outrigger systems EASy and EASyflex extend the range of applications of the S 51 SX. With EASy, the concrete pump can be safely supported on one side, if required, whilst covering a working range of 135°. EASyflex provides further outrigger combinations and as such, more flexibility on the jobsite. In this way, pump applications can be achieved with maximum working safety even in difficult, restricted spaces. More flexibility for more safety.





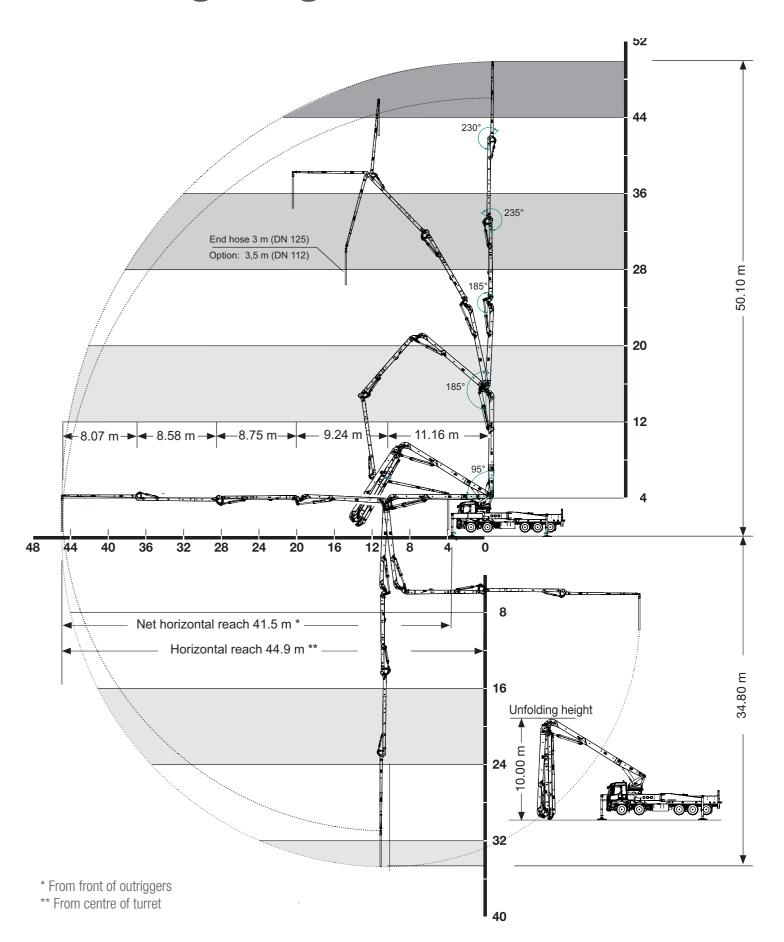
The outrigger spreads as specified are measured from the centre of the outrigger leg. Any cribbing or underlay timbers must be taken into account when determining the required set-up area.

## **Technical data**

Dump kit		D2022 110/7E	D0505 100/05		
Pump kit	1/	P2023-110/75	P2525-120/85		
Drive	l/min	636	636		
Delivery cylinders	mm	230 x 2,000	250 x 2,500		
Concrete output max.	m³/h	161	162		
Pressure on concrete max.	bar	85	85		
Stroke rate max.	1/min.	32	22		
Concrete valve	•	B-ROCK	B-ROCK		
Hydraulic system					
Design		open system			
Hydraulic tank		500			
Boom		51 RZ			
Delivery line		DN 125			
Length of end hose	m	3.00 with end hose DN 125 /	3.50 (1.00 + 2.50) with end hose DN 112		
Vertical reach	m	50.10			
Reach depth	m	34.80			
Horizontal reach	m	44.90 (from centre of turret)			
Net horizontal reach	m	41.50 (from front of outriggers	s)		
Number of boom sections		5			
Height of the inflexion points	m	4.30 / 15.40 / 24.70 / 33.45			
Slewing range	•	2 x 365°	10.09 m → 10.09 m		
Folding height	m	10.00			
Support	•••••				
Outrigger width, front	m	8.95	2 x 365°		
Outrigger width, rear	m	9.30			
Outrigger load, front	kN	295			
Outrigger load, rear	kN	295	···		
Chassis (examples*)		Mercedes-Benz Arocs 4753	Mercedes-Benz Arocs 4440		
Axles configuration	•••••	10x4	8x4		
Wheelbase	mm	5,750	6,350		
Length	mm	13.210	13,210		
Miscellaneous	••••••				
Water tank		610			
Operating weight	†	< 40	< 40		

<sup>\*</sup>Can be mounted on different chassis frames

# **Working range**









schwing.stetter





SCHWING concrete pumps. Efficiency as standard.

